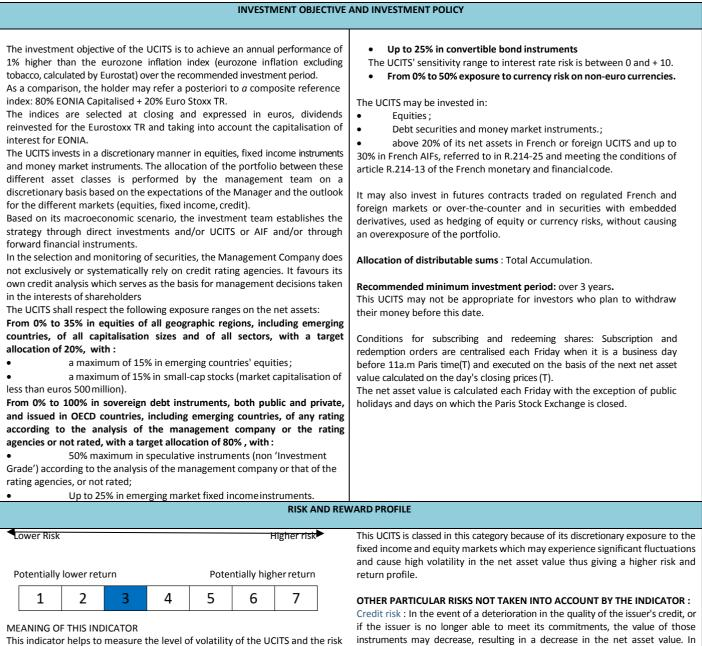
## PRIMERUS PATRIMOINE (Unit R - ISIN : FR0011358126)

Management Company: Flornoy & Associés Gestion

### Key investor information document

This document provides you with key investor information about this fund. It is not marketing material. The information within this document is required by law to help you understand the characteristics and the risks of this investment fund. You are advised to read it so you can make an informed decision on whether or not to invest.



to which your capital is exposed. Historical data such as that used to calculate the synthetic indicator may not

be a reliable indication of the future risk profile of the UCITS. The risk and reward category shown is not guaranteed to remain unchanged

and the categorisation of the Fund may evolve over time. A high possibility of gain also carries a high risk of loss. The Fund's risk category

'4' does not guarantee your capital; category '1' means that your capital is exposed to low risks but the opportunities for gains are limited. It does not mean a risk-free investment.

addition, securities rated 'speculative' according to the analysis of the management company or rating agencies have an increased risk of default, and are likely to be subject to higher and/or more frequent valuation fluctuations, which may result in a fall in the net asset value.

Liquidity Risk : The Fund invests in assets which may be affected by a decrease in liquidity and in particular in small and mid cap stocks. This type of investment may affect the Fund's valuation and the prices at which the Fund may be obliged to liquidate its positions, particularly in the case of large redemptions, and may even make it impossible for the Fund to sell its holdings, with, as a result, a fall in the Net Asset Value of the UCITS.

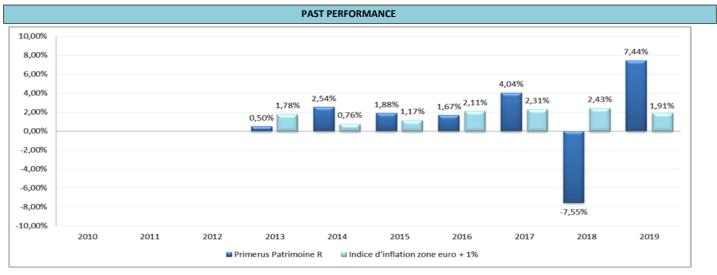
The fees and commissions are used to pay the costs of running the Fund, including the marketing and distribution costs. These fees reduce the potential growth of investments.

| ONE-OFF CHARGES LEVIED BEFORE OR AFTER YOU INVEST  |       |  |
|--|-------|--|
| ENTRY CHARGE   | None  |  |
| EXIT CHARGE  | None  |  |
| The percentage indicated is the maximum that might be taken out of your money before it is invested, based on the subscription value of the unit of the Fund at the date of the execution of the order. In some cases you may pay less. You can obtain the effective entry and exit fees from your financial advisor or distributor. ANNUAL CHARGES LEVIED BY THE FUND |       |  |
| ONGOING CHARGES (*)  | 2.06% |  |
| FEES LEVIED BY THE FUND UNDER GIVEN CIRCUMSTANCES  |       |  |
| PERFORMANCE FEE  | None  |  |

## (\*) The attention of the investor is drawn to the fact that the 'ongoing charges' figure is based on the previous year's expenses for the year ending 31/12/2019. These charges may vary from year to year.

For more information about charges, please refer to the 'fees' section of the UCITS prospectus available on the website www.flornoy.com

The ongoing charges do not include performance fees and transaction costs except in the case of an entry/exit charge paid by the UCITS when buying or selling units or shares in other collective investment vehicles.



WARNING: Past performance is not a guide to future performance. It is not constant over time.

The performance is calculated with coupons and dividends reinvested, net of direct and indirect management fees and excluding entry and exit charges. The indicator includes dividends reinvested for the Euro Stoxx and taking into account the capitalisation of interest for the EONIA. **FUND INCEPTION DATE: 21/12/2012 UNIT CREATION DATE:** 2012

BASE CURRENCY: Euro

#### MAJOR CHANGES DURING THE PERIOD :

March 23th 2018 : modification of the investment objective and strategy

The performances displayed were made in circumstances that are no longer relevant

PRACTICAL INFORMATION

#### CUSTODIAN : CREDIT INDUSTRIEL ET COMMERCIAL .

WHERE AND HOW TO OBTAIN INFORMATION ABOUT THE UCITS (Prospectus /Annual Report / Semi-annual Report) : The UCITS prospectus and the latest annual and interim documents are sent free of charge in French within eight business days upon written request by the Shareholder to: Flornoy & Associés Gestion, 9 avenue de l'Opéra - 75001 Paris.

WEB ADDRESS : These documents are also available on www.flornoy.com

WHERE AND HOW TO OBTAIN OTHER PRACTICAL INFORMATION AND SPECIFICALLY THE NET ASSET VALUE : At the premises of the management company WHERE AND HOW TO OBTAIN INFORMATION ABOUT OTHER UNIT CLASSES : Flornoy & Associés Gestion

#### TAX REGIME:

Capital gains and income associated with holding units in the UCITS may be subject to tax depending on your tax regime. We recommend that you seek further information on this subject from the fund marketing agent.

Eligibility to 25% investment quota - taxation of savings income (Decree 2005 -132 implementing directive 2003/48/EC).

The UCITS does not pay corporation tax and a tax transparency arrangement applies to unit holders The tax regime applicable to amounts distributed by the UCITS or to its realised or unrealised capital gains or losses depends on the tax arrangements applicable to the individual investor's status and/or on the investment jurisdiction of the UCITS. Investors wishing to acquire additional information about their tax situation should contact their tax adviser.

Flornoy & Associés Gestion may be held liable solely on the basis of any statement contained in this document that is misleading, inaccurate or inconsistent with the relevant parts of the prospectus for the UCITS.

Remuneration policy: Details of the management company's remuneration policy are available on the company's website: http://www.flornoy.com/reglementation.php. A paper copy can also be made available free of charge upon request.

The Fund is authorised in France and regulated by the French financial market authority, Autorité des Marchés Financiers (AMF).

Flornoy & Associés Gestion is authorised in France and regulated by the Autorité des Marchés Financiers (AMF).

## PRIMERUS PATRIMOINE (Unit I - ISIN: FR0013184215)

Management Company: Flornoy & Associés Gestion

### Key investor information document

This document provides you with key investor information about this fund. It is not marketing material. The information within this document is required by law to help you understand the characteristics and the risks of this investment fund. You are advised to read it so you can make an informed decision on whether or not to invest.

| INVESTMENT OBJECTIVE AND INVESTMENT POLICY   |  |  |
|--|--|--|
|  |  |  |
| The investment objective of the UCITS is to achieve an annual performance of 1% higher than the eurozone inflation index (eurozone inflation excluding tobacco, calculated by Eurostat) over the recommended investment period. As a comparison, the holder may refer a posteriori <i>to a</i> composite reference index: 80% EONIA Capitalised + 20% Euro Stoxx TR. The indices are selected at closing and expressed in euros, dividends reinvested for the Eurostoxx TR and taking into account the capitalisation of interest for EONIA. The UCITS invests in a discretionary manner in equities, fixed income instruments and money market instruments. The allocation of the portfolio between these different asset classes is performed by the management team on a discretionary basis based on the expectations of the Manager and the outlook for the different markets (equities, fixed income, credit). Based on its macroeconomic scenario, the investment team establishes the strategy through direct investments and/or UCITS or AIF and/or through forward financial instruments. In the selection and monitoring of securities, the Management Company does not exclusively or systematically rely on credit rating agencies. It favours its own credit analysis which serves as the basis for management decisions taken in the interests of shareholders The UCITS shall respect the following exposure ranges on the net assets: From 0% to 35% in equities of all geographic regions, including emerging countries, of all capitalisation sizes and of all sectors, with a target allocation of 20%, with : | <ul> <li>Up to 25% in convertible bond instruments The UCITS' sensitivity range to interest rate risk is between 0 and + 10. </li> <li>From 0% to 50% exposure to currency risk on non-euro currencies.</li> </ul> The UCITS may be invested in: <ul> <li>Equities;</li> <li>Debt securities and money market instruments:;</li> <li>above 20% of its net assets in French or foreign UCITS and up to 30% in French AIFs, referred to in R.214-25 and meeting the conditions of article R.214-13 of the French monetary and financial code. It may also invest in futures contracts traded on regulated French and foreign markets or over-the-counter and in securities with embedded derivatives, used as hedging of equity or currency risks, without causing an overexposure of the portfolio. Allocation of distributable sums : Total Accumulation. Recommended minimum investment period: over 3 years. This UCITS may not be appropriate for investors who plan to withdraw their money before this date. Conditions for subscribing and redeeming shares: Subscription and redemption orders are centralised each Friday when it is a business day before 11a.m Paris time(T) and executed on the basis of the next net asset value calculated on the day's closing prices (T). The net asset value is calculated each Friday with the exception of public holidays and days on which the Paris Stock Exchange is closed.</li></ul> |  |
| RISK AND REV   | NARD PROFILE   |  |
| Lower Risk Higher risk Potentially lower return Potentially higher return  | This UCITS is classed in this category because of its discretionary exposure to the fixed income and equity markets which may experience significant fluctuations and cause high volatility in the net asset value thus giving a higher risk and return profile.   |  |
| 1         2         3         4         5         6         7           MEANING OF THIS INDICATOR  | OTHER PARTICULAR RISKS NOT TAKEN INTO ACCOUNT BY THE INDICATOR :<br>Credit risk : In the event of a deterioration in the quality of the issuer's credit, or i<br>the issuer is no longer able to meet its commitments, the value of those  |  |

This indicator helps to measure the level of volatility of the UCITS and the risk to which your capital is exposed.

Historical data such as that used to calculate the synthetic indicator may not be a reliable indication of the future risk profile of the UCITS.

The risk and reward category shown is not guaranteed to remain unchanged and the categorisation of the Fund may evolve over time.

A high possibility of gain also carries a high risk of loss. The Fund's risk category '4' does not guarantee your capital; category '1' means that your capital is exposed to low risks but the opportunities for gains are limited. It does not mean a risk-free investment.

Liquidity Risk : The Fund invests in assets which may be affected by a decrease in liquidity and in particular in small and mid cap stocks. This type of investment may affect the Fund's valuation and the prices at which the Fund may be obliged to liquidate its positions, particularly in the case of large redemptions, and may even make it impossible for the Fund to sell its holdings, with, as a result, a fall in the Net Asset Value of the UCITS.

instruments may decrease, resulting in a decrease in the net asset value. In addition, securities rated 'speculative' according to the analysis of the

management company or rating agencies have an increased risk of default, and

are likely to be subject to higher and/or more frequent valuation fluctuations,

which may result in a fall in the net asset value.

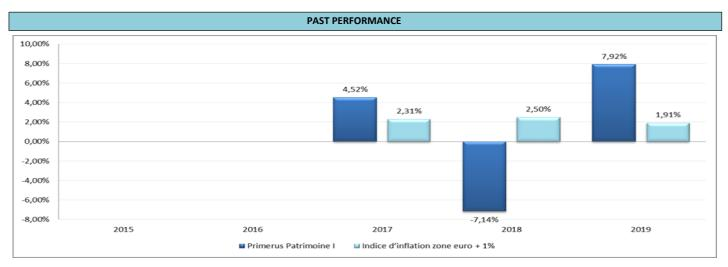
The fees and commissions are used to pay the costs of running the Fund, including the marketing and distribution costs. These fees reduce the potential growth of investments.

| ONE-OFF CHARGES LEVIED BEFORE OR AFTER YOU INVEST  |  |  |
|--|--|--|
| ENTRY CHARGE   | None   |  |
| EXIT CHARGE  | None   |  |
| The percentage indicated is the maximum that might be taken out of your                      | money before it is invested, based on the subscription value of the unit of the Fund at                          |  |
| the date of the execution of the order. In some cases the investor might per<br>distributor. | ay less. You can obtain the effective entry and exit fees from your financial advisor or                         |  |
| distributor.   | ay less. You can obtain the effective entry and exit fees from your financial advisor or RGES LEVIED BY THE FUND |  |
| distributor.   |  |  |
| distributor. ANNUAL CHAR ONGOING CHARGES (*)   | RGES LEVIED BY THE FUND  |  |

# (\*) The attention of the investor is drawn to the fact that the 'ongoing charges' figure is based on the previous year's expenses for the year ending 31/12/2019. These charges may vary from year to year.

#### For more information about charges, please refer to the 'fees' section of the UCITS prospectus available on the website www.flornoy.com

The ongoing charges do not include performance fees and transaction costs except in the case of an entry/exit charge paid by the UCITS when buying or selling units or shares in other collective investment vehicles.



WARNING: Past performance is not a guide to future performance. It is not constant over time. The performance is calculated with coupons and dividends reinvested, net of direct and indirect management fees and excluding entry and exit charges. The indicator includes dividends reinvested for the Euro Stoxx and taking into account the capitalisation of interest for the EONIA.

FUND INCEPTION DATE: 21/12/2012 UNIT CREATION DATE: 01/07/2016

#### BASE CURRENCY: Euro

#### MAJOR CHANGES DURING THE PERIOD :

March 23th 2018 : modification of the investment objective and strategy

The performances displayed were made in circumstances that are no longer relevant

### PRACTICAL INFORMATION

### CUSTODIAN : CREDIT INDUSTRIEL ET COMMERCIAL .

WHERE AND HOW TO OBTAIN INFORMATION ABOUT THE UCITS (Prospectus /Annual Report / Semi-annual Report) : The UCITS prospectus and the latest annual and interim documents are sent free of charge in French within eight business days upon written request by the Shareholder to: Flornoy & Associés Gestion, 9 avenue de l'Opéra - 75001 Paris.

WEB ADDRESS : These documents are also available on www.flornoy.com

WHERE AND HOW TO OBTAIN OTHER PRACTICAL INFORMATION AND SPECIFICALLY THE NET ASSET VALUE : At the premises of the management company. WHERE AND HOW TO OBTAIN INFORMATION ABOUT OTHER UNIT CLASSES : Flornoy & Associés Gestion TAX REGIME:

Capital gains and income associated with holding units in the UCITS may be subject to tax depending on your tax regime. We recommend that you seek further information on this subject from the fund marketing agent.

Eligibility to 25% investment quota - taxation of savings income (Decree 2005 -132 implementing directive 2003/48/EC).

The UCITS does not pay corporation tax and a tax transparency arrangement applies to shareholders The tax regime applicable to amounts distributed by the UCITS or to its realised or unrealised capital gains or losses depends on the tax arrangements applicable to the individual investor's status and/or on the investment jurisdiction of the UCITS. Investors wishing to acquire additional information about their tax situation should contact their tax adviser.

Flornoy & Associés Gestion may be held liable solely on the basis of any statement contained in this document that is misleading, inaccurate or inconsistent with the relevant parts of the prospectus for the UCITS.

Remuneration policy: Details of the management company's remuneration policy are available on the company's website:

http://www.flornoy.com/reglementation.php. A paper copy can also be made available free of charge upon request.

The Fund is authorised in France and regulated by the French financial market authority, Autorité des Marchés Financiers (AMF).

Flornoy & Associés Gestion is authorised in France and regulated by the Autorité des Marchés Financiers (AMF).

## PRIMERUS PATRIMOINE (Unit RD - ISIN: FR0013251444)

### Key investor information document

This document provides you with key investor information about this fund. It is not marketing material. The information within this document is required by law to help you understand the characteristics and the risks of this investment fund. You are advised to read it so you can make an informed decision on whether or not to invest.

| INVESTMENT OBJECTIVE AND INVESTMENT POLICY  |   |  |
|---|---|--|
|   |   |  |
| The investment objective of the UCITS is to achieve an annual performance of 1% higher than the eurozone inflation index (eurozone inflation excluding tobacco, calculated by Eurostat) over the recommended investment period. As a comparison, the holder may refer a posteriori to a composite reference index: 80% EONIA Capitalised + 20% Euro Stoxx TR. The indices are selected at closing and expressed in euros, dividends reinvested for the Eurostoxx TR and taking into account the capitalisation of interest for EONIA. The UCITS invests in a discretionary manner in equities, fixed income instruments and money market instruments. The allocation of the portfolio between these different asset classes is performed by the management team on a discretionary basis based on the expectations of the Manager and the outlook for the different markets (equities, fixed income, credit). Based on its macroeconomic scenario, the investment team establishes the strategy through direct investments and/or UCITS or AIF and/or through forward financial instruments. In the selection and monitoring of securities, the Management Company does not exclusively or systematically rely on credit rating agencies. It favours its own credit analysis which serves as the basis for management decisions taken in the interests of shareholders The UCITS shall respect the following exposure ranges on the net assets: From 0% to 35% in equities of all geographic regions, including emerging countries, of all capitalisation sizes and of all sectors, with a target allocation of 20%, with : | <ul> <li>Up to 25% in convertible bond instruments The UCITS' sensitivity range to interest rate risk is between 0 and + 10.</li> <li>From 0% to 50% exposure to currency risk on non-euro currencies.</li> <li>The UCITS may be invested in: <ul> <li>Equities;</li> <li>Debt securities and money market instruments;;</li> <li>above 20% of its net assets in French or foreign UCITS and up to 30% in French AIFs, referred to in R.214-25 and meeting the conditions of article R.214-13 of the French monetary and financial code.</li> </ul> </li> <li>It may also invest in futures contracts traded on regulated French and foreign markets or over-the-counter and in securities with embedded derivatives, used as hedging of equity or currency risks, without causing an overexposure of the portfolio.</li> <li>Allocation of distributable amounts: Distribution and/or carried forward.</li> </ul> Recommended minimum investment period: over 3 years. This UCITS may not be appropriate for investors who plan to withdraw their money before this date. Conditions for subscribing and redeeming shares: Subscription and redemption orders are centralised each Friday when it is a business day before 11a.m Paris time(T) and executed on the basis of the next net asset value calculated on the day's closing prices (T). The net asset value is calculated each Friday with the exception of public holidays and days on which the Paris Stock Exchange is closed. |  |
| RISK AND REW  | /ARD PROFILE  |  |
| Lower Risk Higher risk  | This UCITS is classed in this category because of its discretionary exposure to the fixed income and equity markets which may experience significant fluctuations and cause high volatility in the net asset value thus giving a higher risk and  |  |
| Potentially lower return Potentially higher return  | return profile.   |  |
|   |   |  |

## OTHER PARTICULAR RISKS NOT TAKEN INTO ACCOUNT BY THE INDICATOR :

Credit risk : In the event of a deterioration in the quality of the issuer's credit, or if the issuer is no longer able to meet its commitments, the value of those instruments may decrease, resulting in a decrease in the net asset value. In addition, securities rated 'speculative' according to the analysis of the management company or rating agencies have an increased risk of default, and are likely to be subject to higher and/or more frequent valuation fluctuations, which may result in a fall in the net asset value.

Liquidity Risk : The Fund invests in assets which may be affected by a decrease in liquidity and in particular in small and mid cap stocks. This type of investment may affect the Fund's valuation and the prices at which the Fund may be obliged to liquidate its positions, particularly in the case of large redemptions, and may even make it impossible for the Fund to sell its holdings, with, as a result, a fall in the Net Asset Value of the UCITS.

Management Company: Flornoy & Associés Gestion

This indicator helps to measure the level of volatility of the UCITS and the risk

Historical data such as that used to calculate the synthetic indicator may not

The risk and reward category shown is not guaranteed to remain unchanged

A high possibility of gain also carries a high risk of loss. The Fund's risk category

'4' does not guarantee your capital; category '1' means that your capital is

exposed to low risks but the opportunities for gains are limited. It does not

be a reliable indication of the future risk profile of the UCITS.

and the categorisation of the Fund may evolve over time.

MEANING OF THIS INDICATOR

to which your capital is exposed.

mean a risk-free investment.

The fees and commissions are used to pay the costs of running the Fund, including the marketing and distribution costs. These fees reduce the potential growth of investments.

| ONE-OFF CHARGES LEVIED BEFORE OR AFTER YOU INVEST  |                |  |
|--|----------------|--|
| ENTRY CHARGE   | None           |  |
| EXIT CHARGE  | None           |  |
| The percentage indicated is the maximum that might be taken out of your money before it is invested, based on the subscription value of the unit of the Fund at the date of the execution of the order. In some cases the investor might pay less. You can find out the actual entry and exit fees from your financial advisor or distributor. |                |  |
| ANNUAL CHARGES LEVIED BY THE FUND  |                |  |
| ONGOING CHARGES (*)  | 2,06% INCL.TAX |  |
| FEES LEVIED BY THE FUND UNDER GIVEN CIRCUMSTANCES  |                |  |
| PERFORMANCE FEE  | None           |  |

### (\*) The attention of the investor is drawn to the fact that the 'ongoing charges' figure is based on the costs estimated at the inception date of the Unit. These charges may vary from year to year.

For more information about charges, please refer to the 'fees' section of the UCITS prospectus available on the website www.flornoy.com

The ongoing charges do not include performance fees and transaction costs except in the case of an entry/exit charge paid by the UCITS when buying or selling units or shares in other collective investment vehicles.

## PAST PERFORMANCE

Performance will only be displayed after the completion of the first complete calendar year, or from the end of 2020.

WARNING: Past performance is not a guide to future performance. It is not constant over time.

The performance is calculated with coupons and dividends reinvested, net of direct and indirect management fees and excluding entry and exit charges. The indicator includes dividends reinvested for the Euro Stoxx and taking into account the capitalisation of interest for the EONIA.

FUND INCEPTION DATE: 21/12/2012 UNIT CREATION DATE: 2017

BASE CURRENCY: Euro

MAJOR CHANGES DURING THE PERIOD :None

PRACTICAL INFORMATION

## **CUSTODIAN** : CREDIT INDUSTRIEL ET COMMERCIAL .

WHERE AND HOW TO OBTAIN INFORMATION ABOUT THE UCITS (Prospectus /Annual Report / Semi-annual Report) : The UCITS prospectus and the latest annual and interim documents are sent free of charge in French within eight business days upon written request by the Shareholder to: Flornoy & Associés Gestion, 9 avenue de l'Opéra - 75001 Paris.

WEB ADDRESS : These documents are also available on www.flornoy.com

WHERE AND HOW TO OBTAIN OTHER PRACTICAL INFORMATION AND SPECIFICALLY THE NET ASSET VALUE : At the premises of the management company WHERE AND HOW TO OBTAIN INFORMATION ABOUT OTHER UNIT CLASSES : Flornoy & Associés Gestion

## TAX REGIME:

Capital gains and income associated with holding units in the UCITS may be subject to tax depending on your tax regime. We recommend that you seek further information on this subject from the fund marketing agent.

The UCITS does not pay corporation tax and a tax transparency arrangement applies to shareholders The tax regime applicable to amounts distributed by the UCITS or to its realised or unrealised capital gains or losses depends on the tax arrangements applicable to the individual investor's status and/or on the investment jurisdiction of the UCITS. Investors wishing to acquire additional information about their tax situation should contact their tax adviser.

Flornoy & Associés Gestion may be held liable solely on the basis of any statement contained in this document that is misleading, inaccurate or inconsistent with the relevant parts of the prospectus for the UCITS.

Remuneration policy: Details of the management company's remuneration policy are available on the company's website:

http://www.flornoy.com/reglementation.php. A paper copy can also be made available free of charge upon request.

The Fund is authorised in France and regulated by the French financial market authority, Autorité des Marchés Financiers (AMF).

Flornoy & Associés Gestion is authorised in France and regulated by the Autorité des Marchés Financiers (AMF).

## PRIMERUS PATRIMOINE (Unit ID - ISIN: FR0013251451)

#### Key investor information document

Management Company: Flornoy & Associés Gestion

This document provides you with key investor information about this fund. It is not marketing material. The information within this document is required by law to help you understand the characteristics and the risks of this investment fund. You are advised to read it so you can make an informed decision on whether or not to invest.

| INVESTMENT OBJECTIVE AND INVESTMENT POLICY   |   |  |
|--|---|--|
| The investment objective of the UCITS is to achieve an annual performance of 1% higher than the eurozone inflation index (eurozone inflation excluding tobacco, calculated by Eurostat) over the recommended investment period. As a comparison, the holder may refer a posteriori to a composite reference index: 80% EONIA Capitalised + 20% Euro Stoxx TR. The indices are selected at closing and expressed in euros, dividends reinvested for the Eurostoxx TR and taking into account the capitalisation of interest for EONIA. The UCITS invests in a discretionary manner in equities, fixed income instruments and money market instruments. The allocation of the portfolio between these different asset classes is performed by the management team on a discretionary basis based on the expectations of the Manager and the outlook for the different markets (equities, fixed income, credit). Based on its macroeconomic scenario, the investment team establishes the strategy through direct investments and/or UCITS or AIF and/or through forward financial instruments. In the selection and monitoring of securities, the Management Company does not exclusively or systematically rely on credit rating agencies. It favours its own credit analysis which serves as the basis for management decisions taken in the interests of shareholders The UCITS shall respect the following exposure ranges on the net assets: From 0% to 35% in equities of all geographic regions, including emerging countries, of all capitalisation sizes and of all sectors, with a target allocation of less than euros 500 million). From 0% to 100% in sovereign debt instruments, both public and private, and issued in OECD countries, including emerging countries, of any rating according to the analysis of the management company or the rating agencies or not rated; with a target allocation of 80%, with: • 50% maximum in speculative instruments (non 'Investment Grade') according to the analysis of the management company or that of the rating agencies, or not rated; • Up to 25% in emerging ma | <ul> <li>Up to 25% in convertible bond instruments The UCITS' sensitivity range to interest rate risk is between 0 and + 10. From 0% to 50% exposure to currency risk on non-euro currencies. </li> <li>The UCITS may be invested in: <ul> <li>Equities;</li> <li>Debt securities and money market instruments:;</li> <li>above 20% of its net assets in French or foreign UCITS and up to 30% in French AIFs, referred to in R.214-25 and meeting the conditions of article R.214-13 of the French monetary and financialcode.</li> </ul> </li> <li>It may also invest in futures contracts traded on regulated French and foreign markets or over-the-counter and in securities with embedded derivatives, used as hedging of equity or currency risks, without causing an overexposure of the portfolio.</li> </ul> Allocation of distributable amounts: Distribution and/or carried forward. Recommended minimum investment period: over 3 years. This UCITS may not be appropriate for investors who plan to withdraw their money before this date. Conditions for subscribing and redeeming shares: Subscription and redemption orders are centralised each Friday when it is a business day before 11a.m Paris time(T) and executed on the basis of the next net asset value calculated on the day's closing prices (T). The net asset value is calculated each Friday with the exception of public holidays and days on which the Paris Stock Exchange is closed. |  |
|  |   |  |
| Cower Risk Higher risk<br>Potentially lower return Potentially higher return   | This UCITS is classed in this category because of its discretionary exposure to the fixed income and equity markets which may experience significant fluctuations and cause high volatility in the net asset value thus giving a higher risk and return profile.  |  |

### OTHER PARTICULAR RISKS NOT TAKEN INTO ACCOUNT BY THE INDICATOR :

Credit risk : In the event of a deterioration in the quality of the issuer's credit, or if the issuer is no longer able to meet its commitments, the value of those instruments may decrease, resulting in a decrease in the net asset value. In addition, securities rated 'speculative' according to the analysis of the management company or rating agencies have an increased risk of default, and are likely to be subject to higher and/or more frequent valuation fluctuations, which may result in a fall in the net asset value.

Liquidity Risk : The Fund invests in assets which may be affected by a decrease in liquidity and in particular in small and mid cap stocks. This type of investment may affect the Fund's valuation and the prices at which the Fund may be obliged to liquidate its positions, particularly in the case of large redemptions, and may even make it impossible for the Fund to sell its holdings, with, as a result, a fall in the Net Asset Value of the UCITS.

1

2

MEANING OF THIS INDICATOR

to which your capital is exposed.

mean a risk-free investment.

3

be a reliable indication of the future risk profile of the UCITS.

and the categorization of the Fund may evolve over time.

4

This indicator helps to measure the level of volatility of the UCITS and the risk

Historical data such as that used to calculate the synthetic indicator may not

The risk and reward category shown is not guaranteed to remain unchanged

A high possibility of gain also carries a high risk of loss. The Fund's risk category

'4' does not guarantee your capital; category '1' means that your capital is exposed to low risks but the opportunities for gains are limited. It does not

5

6

7

The fees and commissions are used to pay the costs of running the Fund, including the marketing and distribution costs. These fees reduce the potential growth of investments.

| ONE-OFF CHARGES LEVIED BEFORE OR AFTER YOU INVEST   |                |  |
|---|----------------|--|
| ENTRY CHARGE  | None           |  |
| EXIT CHARGE   | None           |  |
| The percentage indicated is the maximum that might be taken out of your money before it is invested, based on the subscription value of the unit of the Fund at the date of the execution of the order. In certain cases you may pay less. You can obtain the effective entry and exit fees from your financial advisor or distributor. ANNUAL CHARGES LEVIED BY THE FUND |                |  |
| ONGOING CHARGES (*)   | 1,63% INCL.TAX |  |
| FEES LEVIED BY THE FUND UNDER GIVEN CIRCUMSTANCES   |                |  |
| PERFORMANCE FEE   | None           |  |

## (\*) The attention of the investor is drawn to the fact that the 'ongoing charges' figure is based on the previous year's expenses for the year ending 31/12/2019. These charges may vary from year to year.

For more information about charges, please refer to the 'fees' section of the UCITS prospectus available on the website www.flornoy.com

The ongoing charges do not include performance fees and transaction costs except in the case of an entry/exit charge paid by the UCITS when buying or selling units or shares in other collective investment vehicles.

#### PAST PERFORMANCE

Performance will only be displayed after the completion of the first complete calendar year, or from the end of 2020.

WARNING: Past performance is not a guide to future performance. It is not constant over time.

The performance is calculated with coupons and dividends reinvested, net of direct and indirect management fees and excluding entry and exit charges. The indicator includes dividends reinvested for the Euro Stoxx and taking into account the capitalisation of interest for the EONIA.

FUND INCEPTION DATE: 21/12/2012 UNIT CREATION DATE: 2017

BASE CURRENCY: Euro

MAJOR CHANGES DURING THE PERIOD :None

#### PRACTICAL INFORMATION

CUSTODIAN : CREDIT INDUSTRIEL ET COMMERCIAL .

WHERE AND HOW TO OBTAIN INFORMATION ABOUT THE UCITS (Prospectus /Annual Report / Semi-annual Report) : The UCITS prospectus and the latest annual and interim documents are sent free of charge in French within eight business days upon written request by the Shareholder to: Flornoy & Associés Gestion, 9 avenue de l'Opéra - 75001 Paris.

WEB ADDRESS : These documents are also available on www.flornoy.com

WHERE AND HOW TO OBTAIN OTHER PRACTICAL INFORMATION AND SPECIFICALLY THE NET ASSET VALUE : At the premises of the management company WHERE AND HOW TO OBTAIN INFORMATION ABOUT OTHER UNIT CLASSES : Flornoy & Associés Gestion

TAX REGIME:

Capital gains and income associated with holding units in the UCITS may be subject to tax depending on your tax regime. We recommend that you seek further information on this subject from the fund marketing agent.

The UCITS does not pay corporation tax and a tax transparency arrangement applies to shareholders The tax regime applicable to amounts distributed by the UCITS or to its realised or unrealised capital gains or losses depends on the tax arrangements applicable to the individual investor's status and/or on the investment jurisdiction of the UCITS. Investors wishing to acquire additional information about their tax situation should contact their tax adviser.

Flornoy & Associés Gestion may be held liable solely on the basis of any statement contained in this document that is misleading, inaccurate or inconsistent with the relevant parts of the prospectus for the UCITS.

Remuneration policy: Details of the management company's remuneration policy are available on the company's website:

http://www.flornoy.com/reglementation.php. A paper copy can also be made available free of charge upon request.

The Fund is authorised in France and regulated by the French financial market authority, Autorité des Marchés Financiers (AMF).

Flornoy & Associés Gestion is authorised in France and regulated by the Autorité des Marchés Financiers (AMF).